

Sales Manual Section 160 PRODUCT SPECIFICATION STYLE 'WD' (For Temperature Regulator Service)

Style "WD" Valve Assembly

FEATURES

- Balanced Sleeve Three-way Type
- Sizes 2" through 6"

GENERAL DESCRIPTION

This three-way valve has a balanced sleeve type poppet and is suitable where it is desired to open one- line and close another by the operation of the regulator. This valve can be used for water, glycol, oil, calcium chloride brine or other liquid service.

When used on a regulator to control circulation of cooling water or lubricating oil for an internal combustion engine, this valve is employed to by-pass part of the cooling water or oil around the cooling system or heat exchanger.

INSTALLATIONS

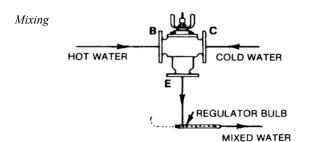


Figure 1: Illustrating a simple means for mixing hot and cold water where a rough mixing is suitable.

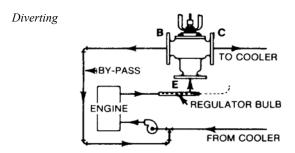


Figure 2: This drawing illustrates the most widely used method of cooling water control for internal combustion engines.

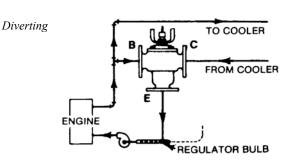
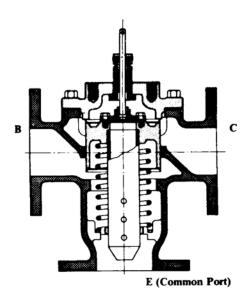


Figure 3: This drawing shows a method of controlling the cooling of engine lubricating oil.



With stem up, B port is open With stem down, C port is open

SPECIFICATIONS

Type:	Three-way. Balanced sleeve type poppet.
Sizes:	2" through 6"
Action:N	Modulating. Opens one line, closes another.
Connections:	Flanged, Class 150 ANSI Bronze.
Materials:	-
Valve Trim	Bronze poppet and integral seats.
	May be re-faced in field.
Valve Stem	Type 316 St. St. Quick-detach type.
	Rubber U-Cup Poppet
Seal	Large O-ring
Body	Bronze
	g18-8 stainless steel
Other Parts	Non-ferrous metals

Capacity Cv:

Valve Size In.	2	21	3	4*	5	6
E to B	64.0	81.0	115.0	220.0	344.0	506.0
E to C	64.0	88.0	106.0	237.0	385.0	563.0



Type "WD" used with self-actuated temperature regulator series.

Maximum Recommended Pressure Drops, PSI*

Max. Pressure Drop

2" - 3" sizes, 40 psi

4" - 6" sizes, 25 psi.

Maximum Recommended Pressure Drons PSI*

Valve	SATR SERIES								
Size, in.	RT-1001	RT-1003	RT-1004	RT-1007	RT-1008	RT-1009	RT-1010	RT-1011	
2	40	40	40	40	40	40	40	40	
2 1/2	40	40	40	40	40	40	40	40	
3			40				40		
4							25		
5							25		
6							25		

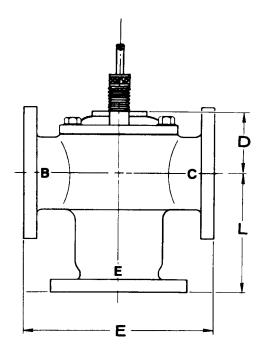
^{*} Supply pressure to the valve less any back pressure to the valve.

DIMENSIONS

Flanges have plain face. Drilling templates are in multiples of four so fittings may be made to face any quarter. Bolt holes straddle center lines.

All dimensions are in inches.

Valve Size, In.	Diameter of Flanges	Thickness of Flanges	Diameter of Bolt Circle	Number of Bolts	Size of Bolts	Diameter of Bolt Holes	Length of Bolts	Size of Ring Gaskets	D	E	L
2	6	1/2	4-3/4	4	5/8	3/4	2-1/4	2 x 4 1/8	4-3/16	8-5/8	5-3/16
2 1/2	7	9/16	5-1/2	4	5/8	3/4	2-1/2	2 1/2 x 4 7/8	4	10	6-1/2
3	7-1/2	5/8	6	4	5/8	3/4	2-1/2	3 x 5 3/8	4	10-1/2	6-3/4
4	9	11/16	7-1/2	8	5/8	3/4	3	4 x 6 7/8	3-9/16	15-7/8	8-9/ 16
5	10	3/4	8-1/2	8	3/4	7/8	3	5 x 7 3/4	6	19-1/4	11-5/8
6	11	15/16	9-1/2	8	3/4	7/8	3-1/4	6 x 8 3/4	6	23-1/2	13-7/16



Robertshaw

U.S.A. and CANADA

Robertshaw Industrial Products Division 1602 Mustang Drive Maryville, Tennessee 37801

Phone: (865) 981-3100 Fax: (865) 981-3168 http://www.robertshawindustrial.com

Exports

Invensys Appliance Controls 1701 Byrd Avenue P.O. Box 26544 Richmond, Virginia 23261-6544

Phone: (804) 756-6500 Fax: (804) 756-6561

Q-4054 (5/01)

Printed in U.S.A.

